

-

	W1200 x	W1200 x	W1600 x	W1600 x	W2000 x	W2000 x
	H900 Bench	H1200 Bench	H900 Bench	H1200 Bench	H900 Bench	H1200 Bench
Product Code	TOLV-12-09	TOLV-12-12	TOLV-16-09	TOLV-16-12	TOLV-20-09	TOLV-20-12
Dimensions	H900 x D730	H1200 x D730	H900 x D730	H1200 x D730	H900 x D730	H1200 x D730
	x SH440mm	x SH440mm	x SH440mm	x SH440mm	x SH440mm	x SH440mm
	Max W1200mm	Max W1200mm	Max W1600mm	Max W1600mm	Max W2000mm	Max W2000mm





	H900 Corner Bench	H1200 Corner Bench	1200mm Wall Panels	1600mm Wa Panels
Product Code	TOLV-C-09	TOLV-C-12	TOLV-12-P	TOLV-16-P
Dimensions	H900 x W830 x D830 x SH440mm	H1200 x W830 x D830 x SH440mm	H250 Max W1200mm	H250 Max W1600mi

# WALL PANELS

Upholstered Wall Panels can be fixed to walls above Tolv benches to create a higher back and a more built-in aesthetic.

Custom widths up to 1200mm and 1600mm wide can be produced at no additional cost.

# **CUSTOM SIZING**

Benches can be modified to any width, up to 1200mm wide or 1600mm wide. Choose the closest size that exceeds your requirements out of the width options above.

## A one-off charge applies per size modification.

For custom width Wall Panels there is no addition charge.

For examples of pricing see next page.

## **EXPOSED BACKS**

Standard Tolv benches are designed to sit against a wall, and as such external backs are upholstered in a black lining cloth as standard. Should a fully upholstered backrest be required please specify.

## PATTERNED FABRICS

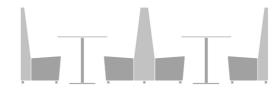
Due to fabric widths any patterned fabrics on 1600mm versions will run along the width of the unit. If patterns need to run verticaly down the unit additional charges may apply.

## LINKING

Linking mechanisms will only be fitted to the units subject to layout plans being provided. Alternatively, mechanisms will be free-issued.


Porthole Power modules can be incorporated into seat fronts on request.

# REDUCED DEPTH



Units can be produced at a reduced depth of **640mm** and Back-to-Back units can be produced for use in tight spaces, with no additional upcharges. Please specify when ordering.

# BUTTONED BACK



# HORIZONTAL BANDED BACK



VERTICAL QUILTING 75mm CHANNELS



# **BLACK** PLINTH



50mm HEIGHT



200mm HEIGHT

# WOOD LEG FINISH



## Beech



OR





RAL 3003

STANDARD WOOD COLOURS:

RAL 9005

Jet Black

Moss Green

**RAL 6005** 



Reseda Green

RAL 6011



Sapphire Blue

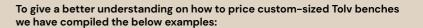


## **CASTORS**



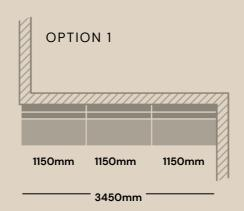
Castors

sixteen3



Tolv

**Straight Run** To create a bench running the length of a 3450mm wall, based on a Height of 900mm, in a Group 3 fabric, the following options can be created:

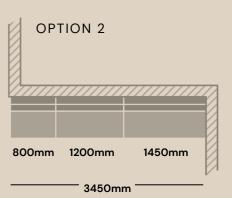


COST BREAKDOWN

## 3no. 1150mm Benches:

3x TOLV-12-09 + 1x Customisation charge

+ Two-Tone & Button charges may apply depending on specification.

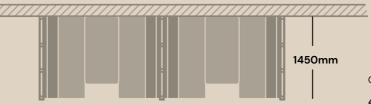


COST BREAKDOWN

1no. 800mm Bench: 1x TOLV-12-09 + 1x Customisation charge 1no. 1200mm Bench: 1x TOLV-12-09 1no. 1450mm Bench: 1x TOLV-16-09 +1x Customisation charge

+ Two-Tone & Button charges may apply depending on specification.

**Booth Layout**To create booth setups between stud-wall partitions, based on backrest heights of 1200mm, with additional upholstered wall panels mounted above, all in Group 3 fabric.




COST BREAKDOWN

4no. 1450mm Benches: 4x TOLV-16-12 + 1x Customisation charge

12no. 1450 Wall Panels: 12x TOLV-16-P (no customisation charge)

+ Two-Tone & Button charges may apply depending on specification.







## CONTACT

+44 1925 850 500 info@sixteen3.co.uk @sixteen3\_ltd

# HQ: Unit 2, Westway21 Chesford Grange Woolston, Warrington Cheshie WA1 4SZ

London: 25 Bastwick St Clerkenwell London EC1V 3PS

Manchester: Material Source Studio 1 Federation St NOMA Manchester M4 4BF

Glasgow: Material Source Studio 180 West George St Glasgow G2 2NR